
UFL

Social Modular Sofa



UFL is an industry leader in the manufacture and supply of a wide selection of landside and airside products including mass seating, counters, passenger facilitation, hospitality, lounge and complementary furniture.

We manufacture using high-performance materials, featuring ergonomic design for superior passenger comfort and space economy. To deliver the optimum passenger experience we tap into global trends, new materials and innovative technology, to meet your needs through innovative products, advice and customisation.

UFL has a commitment to quality and sustainability in both design and manufacture. We hold ISO 9001 certification.

Wherever possible, we consider each product's lifecycle, choosing materials and components which can be reused and recycled. We're also consciously working to reduce our carbon footprint and impact on the planet.

The Social modular unit is customised to suit endless configurations and possibilities

Social is a modular soft seating unit designed with endless configuration possibilities. This piece is as comfortable as it is versatile and manufactured specifically to meet the needs of wearing passengers and people in transit. The Social is the perfect seating solution for any commercial meeting or public space.

Social is available in a range of modules to create a plethora of configurations and can be customised to suit exact space requirements. Adding warmth to any space, the sofa is built on natural or stained oak sled base and fully upholstered in selected fabric.



Overview

Making a statement in the commercial space.

- Units available as low-back and ottoman modules
- Power

Power can be integrated to underside of unit

Fixing & Linking

Linked together using hidden fixings to achieve back-to-back or side-to-side linking options

Linked configurations of 90° and 120° angles are also available

- All modules can be reconfigured at a later stage and sit on their own as well
- PRM seating is available as required
- · Custom solutions available



1. Christchurch Airport, New Zealand







- 1. Adjoining seats
- 2. Fabric combination
- 3. Wooden sled legs
- 4. Upholstery seams





Dimensions



Chair


780W x 750D x 800H Seat 450H

Sofas

1500W x 750D x 800H Seat 450H

1-Arm Corner 1500W x 750D x 800H Seat 450H







Corner unit

750W x 750D x 800H Seat 450H


120° unit 1000W x 1000W x 750D 800H Seat 450H





Ottomans

780W x 750D X 450H Seat 450H 1000W x 750D x 450H Seat 450H 1100W x 750D x 450H Seat 450H 1500W x 750D X 450H Seat 450H



Units are linked with hidden fixings.

All modules can be reconfigured at a later stage and sit on their own as well.

Other sizes and configurations and



uflairports.com

www.ufl.co.nz